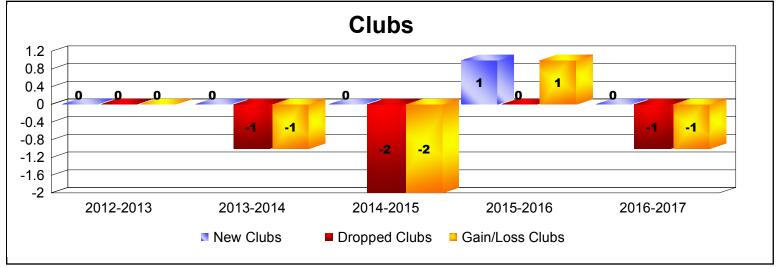
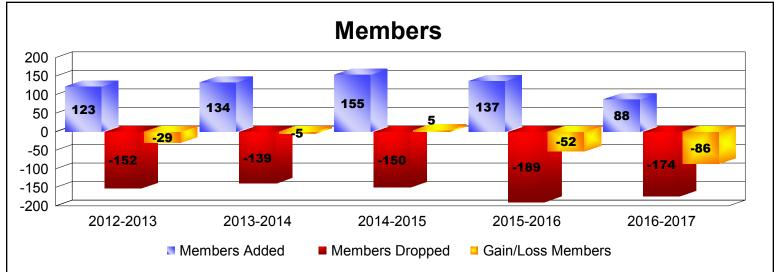
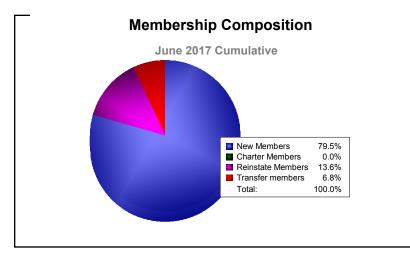
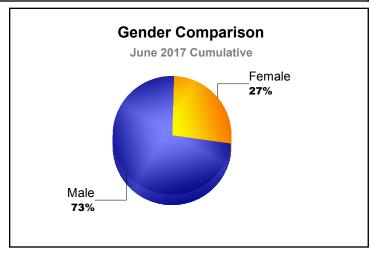
District 11 D1 As of June 2017 Cumulative

Year	New Clubs	Dropped Clubs	Gain/ Loss Clubs	New Members	Charter Members	Reinstate Members	Transfer Members	Total Member Added	Total Members Dropped	Gain/ Loss Members
2012-2013	0	0	0	99	2	16	6	123	-152	-29
2013-2014	0	-1	-1	122	2	6	4	134	-139	-5
2014-2015	0	-2	-2	121	1	18	15	155	-150	5
2015-2016	1	0	1	100	31	5	1	137	-189	-52
2016-2017	0	-1	-1	70	0	12	6	88	-174	-86
Average	0	-1	-1	102	7	11	6	127	-161	-33









MBR0065 Page 1 of 1 7/21/2017 12:48:20PM